

1. FRAMES, CHASSIS, and CAGES

- A. All cars will have minimum 104.5" and maximum 105.5" wheelbase, measured from center of lower ball joint to center of rear end, with a maximum tread width of 64.5".
 - Tread width to be measured with ACT tread width gauge
 - Tubular frames on all models, main frame rail members shall have a minimum of:
 - 10" perimeter tubing .120 wall thickness measured 2x3x2x3
 - 12" perimeter tubing .095 wall thickness measured 3x3x3x3
 - 16" perimeter tubing .083 wall thickness measured 4x4x4x4

NO NOTCHING or CUT OUTS ALLOWED for suspension travel

- Sections extending, such as front and rear clips, must be a minimum of 10 inches in perimeter and have a minimum of .083" wall thickness and extend 10 inches minimum beyond wheelbase.
- Rear clip must extend beyond fuel cell area.
- V-8 engines only and must be placed with center of number one spark plug or center of hex if angle fitted even with center of grease fittings on upper ball joints.
- Ford engine will be measured from front of right head to center of right front ball joint. (This will result in 1-7/8ths inch setback compared to Chevrolet.)
- Centerline of engine must remain within ¹/₂" (1/2 inch) measurement of *centerline* of tread width, measured from the inner pivot point of equal length front lower control arms on both sides of snout. A-frame suspensions will be measured from lower ball joints.
- ACT perimeter chassis, by definition, must maintain equal lower control arm measurements.
- Material to be used must be DOM or seamless, .090 minimum wall steel tubing.
- Maintain integrity of tubing and wall thickness throughout the construction of Frames, Chassis, and Cage.
- All cars required to have a 4-point or main structure of the roll cage and must be <u>symmetrical</u> in all directions, (See roll cage section Page 2 B #5).
- Minimum 1-1/2" diameter tubing inside driver's compartment.
- Four curved horizontal door bars on driver's side.
- Minimum height of door bars 22-1/2 inches from bottom of frame.
- Passenger side three curved door bars with minimum 66 inches between driver's side door bars and passenger side door bars, outside to outside, **or** an "X" bar with approved side body panel supports.
- A so-called "Petty Bar" must run from center of cage to upper right front halo.
 - > Main frame rails and clips may not be pierced or drilled or otherwise altered for purpose of reducing weight.
 - > All lead must be painted white, with car # painted in contrasting color.
 - Bolts must pass through lead and must be secured with proper sized bolt and nut. No pinch bolts allowed.
- B. Specifications for Perimeter Chassis and Roll Cage
 - 1. NO OFFSET CHASSIS ALLOWED, UNLESS SPECIFIED IN RULES.
 - 2. Center Section Frame Rails: Measured from inside to inside at MINIMUM 52 inches with $\frac{1}{4}$ inch tolerance.



<u>Grandfather Rule:</u> Pre-January 31, 2012 for REGISTERED CARS WITH ACT: Center section frame rails that measure width **less than 51.75**" and more than 51" will be required to bolt two 5 lb. pieces of lead, one piece within two inches from the front and one piece within two inches from the rear of the 47 inches right frame rail. Lead will be painted white and mounted on outside of rail for easy removal for inspection purpose.

Center section frame rails that measure width **less than 51.0**" and more than 50.0" will be required to bolt two 8 lb. pieces of lead, once piece within two inches from the front and one piece within two inches from the rear of the 47 inch right frame rail. Lead will be painted white and mounted on outside of rail for easy removal for inspection purpose.

Center section frame rails that measure width **less than 50.0**" from inside to inside should contact the ACT office.

3. Right Frame Rail: Must be minimum 47 inches in length.

<u>Grandfather Rule:</u> Pre-January 31, 2012 for REGISTERED CARS WITH ACT: Right frame rails that measure less than 47" will be required to bolt on a piece of lead equal to 1 lb. per inch violation to a maximum of three inches. Lead must be painted white and mounted on outside rear of rail for easy removal for inspection purpose.

4. Offset

• Maximum **offset** allowed 1" from center line measured ½ inch from center line equally side to side with <u>a total of 1 inch maximum offset</u>. Center line determined by using the center section measurement (See Page 1- B - #2).

• An ABSOLUTE offset tolerance of 1/4 inch will be allowed.

<u>Grandfather Rule:</u> Pre-January 31, 2012 for REGISTERED CARS WITH ACT: A violation of the 1" offset allowance for cars built before January 31, 2012 will be at a ¼ inch tolerance. For every additional ¼ "of offset or fraction thereof, a weight penalty of **24 lbs. per inch**, or comparable ¼ fraction of inch will be required (i.e. 6 lbs. per ¼").

5. Roll cage/Halo

- Rollcage structure will be made of 1 ³/₄ O.D. inch tubing with .090 minimum wall steel tubing.
- Additional components within center rollcage section must be minimum 1 ½ inch diameter tubing and minimum .065 wall steel tubing.
- Integrity of roll cage must be maintained.
- Height of roll cage total symmetry to be no less than 40".
- Total height of Halo to be no less than one inch lower than cage.
- Width of Halo measurement minimum 44 inches measured from outside to outside of tubing.
- Rear roll cage posts must be attached to frame rails in a direct diagonal straight line from fire wall (see diagram for further clarification – Page 15).



<u>Grandfather Rule:</u> Pre-January 31, 2012 for REGISTERED CARS WITH ACT:

- 1. A roll cage height tolerance of 1/2 inch will be given with no penalty
- 2. Width of Halo will receive 2" tolerance
- Halos that measure less than 44 inches wide but more than 43 inches wide will be required to weld or securely fasten a one-pound piece of weight to the middle of the right halo bar
- 4. Halos that measure less than 43 inches wide but more than 42 inches wide will be required to weld or securely fasten a two-pound piece of weight to the middle of the right halo bar
- 5. Halos that measure less than 42 inches wide but more than 41 inches wide will be required to weld or securely fasten a three-pound piece of weight to the middle of the right halo bar

- 6. Halos that measure less than 41 inches wide but more than 40 inches wide will be required to weld or securely fasten a four-pound piece of weight to the middle of the right halo bar
- 6. Fuel cell must be within 1/2" of centerline measurement of center section.
- C. 18" gauge steel minimum, 18 inches high foot firewall. **Top of foot box must be 18"** gauge steel. 9-inch high driver's tunnel and18 inches high behind seat.

A "Red Mead" bar or 1/8" minimum steel plate is mandatory under driver's seat (see diagram Page 15) A foot safety bar is mandatory. A support for headrest or seat back extending to support back of head is mandatory.

D. No cluster type digital dashes allowed. NO acquisition/computer data allowed of any kind.

2. INTERIOR DETAIL

- A. A full width dash is required in all cars. Vertical surface of dash must project in a single plane across the car. Top horizontal plane of the dash should carry forward to the firewall and enclose entire area beneath windshield. Instruments must be neatly mounted to vertical plane of dash panel.
- B. Interior of car must be completely enclosed with respect to engine compartment, track surface, tires and rear fuel cell compartment. Interior panels must be minimum of .040 inch thickness of aluminum or steel.
- C. Only one rear view mirror inside car approved. A left side exterior mirror is approved but cannot extend outside of the windshield "A" pillar.
- D. No rub rails allowed outside car.
- E. A maximum 6" deck/shelf allowed on right side of interior to door top. (See diagram Page 16)

3. ELIGIBLE BODIES - See diagram – Page 17 for measurements

- A. Bodies
 - Bodies must be aftermarket made of plastic or aluminum with rubber front and rear bumpers, fiberglass hoods and window frames.
 - ACT approved bodies only. NO CARBON FIBER BODYPANELS.
 - Bodies must meet tech visual approval weight penalties may be imposed at tech director's discretion for violations. No mixing and matching of manufacturer body panels.

B. ABC bodies are required. Fiberglass quarter panels will be allowed. "Rubber" quarter panels may be used upon availability. All ABC bodies must meet manufacturer's "Referee" technical inspection and be mounted as <u>"OUT OF BOX"</u>. $\frac{1}{2}$ " tolerance of any measurement with templates will be allowed. Front and rear bumper covers must be mounted center to centerline of chassis.

C. THE GEN 6 LATE MODEL BODY AND AR BODIES EVOLUTION RE-SKIN KIT AND BODY ARE <u>ALLOWED</u> FOR ACT COMPETITION. MUST FIT TEMPLATES AT ALL TIMES.

All Ford engine cars must run an approved Ford Body to be eligible for ACT contingencies

Any variations need tech approval and may carry penalties.

- D. <u>Fenders</u>
- Five Star/AR Narrow fenders only will be allowed:
 - 660 23PL 660 - 23PR 663 - 230 1000 - PX 10000X
- Plastic roof panels are optional.
- There will be NO "wide fenders" allowed, regardless of the manufacturer.

E. All <u>body panels</u> must be complete in length and width. Overall workmanship shall be a determining factor as to whether a car shall be approved for competition. Specified components' compliance to templates and overall level of workmanship and appearance will be considered by technical inspectors. (See diagrams – Page 17 for body measurements).

F. No bumper tubing or bracing allowed lower than front or rear bumper covers.

G. ABC body measurements must be strictly adhered to – templates will be *used* to measure from front windshield to rear spoiler, and from right quarter panel to left quarter panel, with $\frac{1}{2}$ " tolerance, when determined by ACT officials.

H. ABC noses are required to have a minimum measurement of 20" from bottom of valance to hood depression measured at center of nose.

I. NO panning under car allowed! Complete discretion of tech officials.

4. SPOILERS

A. ALL REAR SPOILERS MUST BE MADE OF LEXAN AND MUST REMAIN CLEAR, maximum width of 60 inches wide and 5 inches high. All heights reference to ABC body dimensions. No side enclosure, no lips or bends in upper portion of spoiler and must be flush to vertical surfaces of deck lid **and must be mounted center of rear bumper cover.**

B. ABC spoiler heights will be according to instruction manual and will be subject to approved inspections. Measurement will be from top flat surface at the end of trunk lid to ground at 34-7/8". See spoiler section above for approved spoiler size, (60 inches wide and 5 inches high).

5. EXHAUST/HEADERS

- A. Exhaust
 - Absolutely no additional holes, vents, etc., may be added to body components outside stock configuration.
 - Exhaust holes may be cut.
 - Recommended that <u>exhaust</u> exit under car or may exit outside of car. If exhaust exits under Car it <u>must point toward race</u> track and maintain 4" ground clearance.
 - Exhaust must exit in duals.
 - Two unaltered mufflers required.
 - Mufflers must be Howe #3002 and steel pipe used to extend beyond driver seat, and may
 not be cut or modified and MUST BE installed in correct flow direction and used in its entirety.
 2020 will be the final season of the Howe #3002 muffler.
 - Exhaust pipe exit maximum size 3-1/2 inches.
 - No scavenger systems.
 - MAGNAFLOW Muffler Part #11219 may be used.
 - Weekly or touring competitors must be in compliance with track and/or local ordinance rules.

B. Headers allowed. No 180-degree headers allowed. All 4 tubes from right and left banks of engine must enter single collector on each respective side of exhaust. No balance tubes or any crossover type exhaust systems allowed. Must be made of mild steel, no stainless.

6. WINDOWS

A. A full stock dimension <u>windshield</u> is mandatory and must be constructed of 1/8th inch minimum thickness lexan. Three internal windshield braces spaced at least on 5 inch centers and roughly centered upon windshield constructed of minimum 1 inch wide by 1/8 inch thick material are mandatory.

B. Models with rear quarter windows may have stock openings covered with securely mounted solid, clear lexan. Rear side window may have approved air vents for driver. "A" pillar windows not to exceed **12**" in any direction measured from front of door opening. No interior air deflectors allowed.

C. A full dimension rear glass constructed of minimum 1/8th inch thick **clear** lexan is mandatory and must be held securely in place. **Back window must be securely braced internally to prevent significant bowing or distortion at racing speed.**

7. NUMBERS

A. A quality paint job is mandatory on all cars with **high contrast** numbers for legibility day or night. Bodies must be kept neat and painted at all times. No metallic numbers.

B. A minimum 24-inch high, 3-inch stroke number is required on the door area on both sides of car. A minimum of 30-inch high, 3-inch stroke number is required on top of roof facing the passenger side of car. A block style number is REQUIRED on right (passenger side) front windshield. All numbers must be ACT registered and/or assigned. Number alterations may be required at any time by ACT to avoid duplication.

C. All registered and /or assigned numbers <u>MUST</u> also have their registered <u>STATE</u> abbreviation on both doors and roof of car. The state abbreviation needs to be 4 1/2 - 5 inches in size and placed after the number (not inside the number).

8. CHASSIS/BODY HEIGHTS

A. Minimum ground clearance of any component is "4 INCHES".

9. WEIGHTS

A. Weight: 2800 lbs. (All ACT legal cars)

(Weights subject to change in the interest of parity)

- All cars will be weighed with drivers.
- Cars must have a maximum 57.0% of total weight on left side.
- All heights will be measured with driver in car, including after heats and features unless otherwise notified.
- B. Cars must weigh approved weights after all qualifying heats. Cars must weigh *minimum* 2800 lbs. at start of all qualifying and feature events. *After qualifying, all weights must be minimum* 2800 lbs.
- C. The following allowances will apply in postrace tech inspections:

Scheduled:	50 lap event:	35 lbs. tolerance
	100 lap event:	75 lbs. tolerance
	101-200 lap event:	100 lbs. tolerance if fuel stop is required

Post race fuel weights may be adjusted if necessary with notification at driver's meeting.

D. Ballast weight must be securely attached to main frame rail or major cross member structure. Ballast is not allowed to be mounted beyond centerline of wheelbase. No tungsten, lead shot, ball bearing type, or liquid type ballast permitted. No moving weight allowed. Additional brackets or weight holders beyond main frame rails must be approved by technical committee and may require modification or elimination upon inspection. Any questions can be addressed at practice sessions prior to season opening events.

10. ENGINES

APPROVED ACT ENGINE BUILDERS

RPM RACING ENGINES LLCLARRY'S AUTO MACHINENAT'S RACING ENGINES802-524-7406860-449-9112508-336-4142

REDLINE PERFORMANCE ENGINES 207-418-1695 HULL MOTORSPORTS 802-479-4579

PRO-MOTEUR 450-759-5362

MAC ROD SHOP LLC 418-389-4572

ENGINE BUILDERS MUST USE ACT PROCEDURES AND SEALS.

A. Certain individual track rules (including motors) may be subject to ACT inspection, procedures, weight penalties, restrictor plates, and any other modifications ACT deems necessary in the interest of competition.

B. #GM 88958603 or **19318604 ACT sealed motor only.**

C. ALL MOTORS MUST BE REGISTERED EACH YEAR WITH ACT OFFICE .

- D. Roller rocker arms are approved. ONLY GM part number **19210724** OR GM set number **19210728** PR Scorpion part number 1035BL are approved. These are 1.5 ratio rocker arms.
- E. Contact **RPM** with any minor problems (example: pan leak, etc.) for coordinated remedy.

F. FORD MOTOR:

1. ACT approved *M-6007-S347JR* Ford motor only. Must meet all specs as determined by ACT.

2. Ford motor must compensate for set back by having 20 lbs. of lead bolted directly behind upper control arm section of frame rail – 10lb. each right side and left side. Must be bolted on top, clearly visible. Lead must be painted white with car number and readily available to be moved for weighing purposes. Lead may not be moved from assigned position without consent of ACT official. [See diagram - Page 15].

- Ford motors must have 1.600" RESTRICTOR PLATE at all ACT events held on tracks of ½ mile or over. Plates will be supplied by ACT Tech on day of race, AND MUST BE RETURNED TO ACT DAY OF EVENT.
- 4. Only Ford spec motors which are ACT approved will be allowed to compete in ACTsanctioned events.
- 5. Rear starters are allowed on Ford engines ONLY. FORD Quarter Master clutch #298308 with attaching ring gear #110010

G. GM PERFORMANCE SEALED 602 MOTOR:

- 1. A stock 80541-1 Holley 650 CFM carburetor only is allowed on this motor with MOROSO 1" spacer #64980.
- 2, Any use of HEI distributor must run an external rev limiter. 6200 chip Mandatory.
- 3. THE 602 LMS MOTOR WILL NOT BE ALLOWED TO BE REBUILT OR REFRESHED.

11. IGNITION

A. 6200 RPM MAXIMUM recommended for Chevrolet engines, but will be restricted to a maximum 6300 chip, and may be required at certain tracks. Fords will be required to run a maximum 6200 chip at all events. The chip rule may be amended for certain tracks, and teams will be notified in the entry form. The chip rule may be amended in the interest of competition at any time.

B. MSD <u>distributor IS</u> allowed. Must contain light blue springs and blue advance stop. Spring and stop part number 8464, distributor numbers MSD 85551, <u>8570</u>, 85561 or GM part # 10093387 are only approved parts. No tampering or changing of advancement weights or springs allowed in HEI spec motor distributor.

- MSD 6420/6425 with 6200 RPM rev limited chip optional.
- MSD must use external coil.
- Ends must be original factory MSD or weather pack connectors installed by MSD.
- It is the responsibility of the competitor to configure harnesses to allow the ACT MSD to connect.
- MSD must be located on the right side of dash panel as far from driver as possible, and out of reach.
- All wires must be wrapped in a loom material and must pass through firewall at first option. Rivets to hold bottom panel must be drilled out.
- <u>Only one MSD box allowed</u>. Any altering of MSD box will result in disqualification and possible suspension.
 - Any HEI distributor must run an external rev limiter.

12. SPACERS

- Following *carburetor* spacers are allowed:
 - Canton #85060

Moroso #64964 (aluminum)

HVH #SS4412-2AL is approved for CHEVROLET engine only.

• Any teams using the "604" MUST use "RPM 1445" Restrictor/Spacer.

13. HEIGHTS

- Four (4) inch frame height measured at the lowest point including cross members.
- 47-inch roof height measured 10 inches back from windshield to ground or ABC body must meet Referee standard.
- 11-inch engine height measured from center of crank front to ground.
- Skid plate is mandatory if oil pan is below cross member.
- Fuel cells must be a minimum height of 8 inches from ground.

NOTE: (All heights measured with driver (no substitutes) in car **and all measurements are official with ACT gauges ONLY).**

14. CARBURETOR, FUEL and FUEL SYSTEMS

A. A stock 4412 Holley 500 CFM carburetor only is allowed for the GM 603 /604 motor and FORD motor. Absolutely no material may be added or removed from carb, except bolt-on choke mechanism only may be removed. Air filter housing and fresh air box only. **Fuel must not mix with water or any additives.**

B. **"ACT US Tour and Thunder Road competitors** must run approved VP C9 (unleaded) or VP 110 leaded fuel. Fuel must not mix with water or any additives and must be approved by track officials. IT IS THE RESPONSIBILITY OF ALL TEAMS TO HAVE VP RACING FUEL IF RACING FOR 100% STATUS (i.e. point fund participation, etc.).

Weekly racers who participate in ACT events may run Sunoco fuel, if they choose.

ALL FUEL MAY BE TESTED FOR COMPLIANCE.

C. Fuel cells mandatory and must be approved by technical inspector. Minimum 15-gallon <u>*capacity*</u> and maximum 22-gallon fuel cell only. It is mandatory that the fuel cell be enclosed in a 20 gauge welded steel box, with a bolt-on cover constructed of twenty gauge steel and must be protected in back and on sides by .095 1-3/4" O.D. tubing. Fuel cell will be no less than 14 inches from centerline of rear axles to front of fuel cell.

- D. Any fuel line passing through interior must be inside of steel tubing.
- E. Check valve vent is required on all fuel cells.
- F. No "*QUICK FILL*" fuel mounting allowed. Outside fuel fill *optional* with cam type fuel cap.
- G. Fuel pump must be mechanical no electric fuel pumps. No fuel pressure regulators allowed.
- H. A "Oberg SV-0828" Fuel line safety check valve anti-siphon or a manual shut off accessible from outside of car is mandatory **or SRI performance #FPF.FSV**.

15. STEERING

- A. Any type of front steering allowed. Steering box or rack and pinion are allowed.
- B. Power steering pumps must be driven from the front of motor by belts. Steering columns must have minimum of two U-joints.

16. <u>SUSPENSION</u> <u>NO TITANIUM PARTS OF ANY KIND ARE ALLOWED IN ACT RACING.</u>

A. Any spindle made of steel. Removable steering arms must be made of steel. Spindles must be same offset left to right.

B. Any stock or aftermarket upper and lower control arms allowed. Lower control arms must be same length left and right. Heim joints are allowed. Measurement will be from center of mounting point to center of ball joint *housing*. Jacking bolts allowed. Only one shock per wheel. **Only one spring per wheel. NO double springs allowed**. No devices to limit or stop suspension travel allowed.

C. All springs must be made of steel—magnet must stick to spring. Coil-overs permitted. If running coil- over all parts must be same left to right and front to rear. Spring rubbers will be allowed, must be wired in place. Maximum of 1 spring rubber in any spring and must be approved in size and shape by ACT. Aluminum, steel or additives are not allowed in spring rubbers and will not be allowed to overlap its self.

D. Minimum spring height allowed will be 12". Nothing shorter will be allowed.

E. Truck arm car's rear spring minimum height is 10" nothing shorter will be allowed.

F. N<u>O SUSPENSION TRAVEL LIMITING DEVICES ALLOWED UNLESS SPECIFICALLY</u> <u>OUTLINED IN THE ACT RULEBOOK</u>. (Examples include, but are not limited to: bump stops, coil binding, chains, or shock mounting locations).

(Cars will be inspected using one and one half inch $(1\frac{1}{2})$ ramps and will be pushed **down and held down** by three crewmembers **and will be at the discretion of Tech Officials whether it is legal).** Bumper must be mounted <u>SOLID</u>. No hinges or slides – must comply with nose height rule at all times.

The intent of this rule does just one thing...it eliminates "<u>bumping</u>" for cars that compete in ACT sanctioned events.

VISUAL INSPECTION BY OFFICIALS TO MEET THE "NO BUMPING ALLOWED" RULE WILL BE UP TO CHIEF TECH INSPECTOR AND CONSIDERED FINAL.

- G. NO preloaders of any type allowed.
- H. NO Coil-over Eliminators of any kind allowed on ACT Late Model approved cars

17. <u>SHOCKS</u> BRANDS APPROVED ARE KONI / QA1 AND MUST BE RUN AT ALL ACT EVENTS.

KONI SHOCKS

KONI Model #:

KON30-7436	KON30-9325
KON30-7499	KON30-9436
KON30-7325	
KON30-7647	

- 1. No KONI approved 9" shocks will be allowed on the front of cars. Approved KONI shocks are mandatory 7" on the front and 9" on the rear ONLY.
- 2. A 7" shock at approved race ride height will maintain a maximum compression of within 3.5 inches (there will be a reasonable variance not to exceed .5 inches at the sole discretion of the technical inspector).
- 3. A 9" shock at approved race ride height will maintain a maximum of 4.5 inches (there will be a reasonable variance not to exceed 1 inch which will be at the sole discretion of the technical inspector).
- Shock bump stops enclosed with KONI package will **NOT** be allowed on ACT approved KONI shocks.

QA1 SHOCKS

QA1 Model #:

6375-400	6394
6375-500	6394-6
6375-650	6395-3
6375-850	

- 1. No QA1 approved 9" shocks will be allowed on the front of cars. Approved QA1 shocks are mandatory 7" on the front and 9" on the rear ONLY.
- 2. A 7" shock at approved race ride height will maintain a maximum compression of within 3.5 inches (there will be a reasonable variance not to exceed .5 inches at the sole discretion of the technical inspector).
- 3. A 9" shock at approved race ride height will maintain a maximum of 4.5 inches (there will be a reasonable variance not to exceed 1" which will be at the sole discretion of the technical inspector).
- ALL measurements for KONI / QA1 will be done with driver in driver's seat.
- ONLY KONI / QA1 PART NUMBERS LISTED ARE APPROVED FOR ACT LATE MODEL COMPETITION.
- NO CHANGING OR ALTERING KONI / QA1 SHOCK IN ANYWAY.
- KONI / QA1 SHOCKS MUST NOT BE PAINTED, AND MODEL NUMBERS MUST BE FULLY LEGIBLE.
- KONI / QA1 BRAND SHOCKS CAN BE MIXED AND MATCHED ON CAR.
- Shocks may be swapped at any time with ACT inventory by ACT Tech Inspectors.

18. <u>SWAY BAR</u>

- A. Aftermarket one solid bar side to side only. MUST be mounted on bottom side of front clip & work off the lower A-frames. NO rear sway bars allowed.
- B. Sway bars must be mounted parallel with front cross member and will be measured from rear of

engine with 1" tolerance.

Maximum sway bar diameter 1.75"

19. BRAKES and HUBS

A. Any safety or racing type hubs allowed made of **steel**, **aluminum**, or **magnesium** and of **same** offset right and left. 5x5 or wide 5 bolt patterns allowed. Front brake rotors must be a minimum of 1 inch thick and made of steel. Rear brake rotors must be minimum ³/₄ inch and made of steel.

B. Brakes (all four) must be single piston calipers made of steel **and must be GM D154 type or D52 type replacement calipers only**, all four brakes must be in good working order.

Master cylinders and pedals of any type allowed. **No brake coolers allowed.** Brake ducting allowed with no blowers.

NO turn style piston calipers or spring-loaded piston calipers allowed – NO internal pressure adjustments allowed in calipers.

C. Vents may be installed for front brakes only.

20. REAR ENDS

Α.

1. Rear ends must have floating type bearing and hub such as quick change or "non-quick" change, front load quick change, or steel housing-type 9" floater with <u>steel center section gear</u> <u>carriers only</u> allowed.

- 2. No cambered rear ends or rear ends with yaw (dog tracking), or offset or shimmed snouts allowed.
- 3. No crowned axles.
- 4. All rear ends must be driven with solid drive flange plates.
- 5. <u>NO TITANIUM PARTS ALLOWED</u>.
- 6. All running gear drainage plugs must be safety wired.
- 7. No rear axle tube tow in or out allowed.
- В.
- Rear ends *must have spool ONLY*. At select events, a rear end gear rule will be in effect and posted in entry forms.
- No gold tracks or any type of ratchet or limited slip.
- Drive shafts must be made of steel, and must be painted white.

C.

- Truck arm or three-point type rear mounting allowed.
- Rear trailing arms may use rubber bushings and heim joints.
- No spring rods.
- Rubber snubber allowed on rear trailing links.
- **One** upper link pivot with rubber bushings allowed.

- D. Solid tubular pannard bar only. One bar, two adjustable heim joints only.
- E. No aluminum truck arms, no fifth coils, no Watts linkage, no torque arms, no mechanical devices to transfer weight while car is in motion allowed.

21. COOLING SYSTEMS

- 1. Any radiator allowed overflow must blow on right lower quarter of windshield.
- 2. ACT-approved spec motors may run electric fans.
- 3. Stock cast water pump or aluminum pumps allowed. Oil coolers allowed.
- 4, NO antifreeze will be allowed.

22. TRANSMISSIONS/CLUTCHES

- A.
 - 1. Transmissions must be stock *GM* standard 3-speed.
 - The early Muncie and later Saginaw three-speed stock transmission are the only GM transmissions approved for competition, with the following exceptions:
 - a.) Saginaw three-speed may modify gear ratio with an approved dealer-made cluster gear with 1.35 ratio.
 - b.) REM polishing allowed.
 - c.) No rollarized gear on main shaft allowed.
 - d.) No other altering of transmissions will be allowed without written approval by ACT.
 - 2. No automatics allowed.
 - 3. Steel type bell housing mandatory for conventional clutch use.
 - 4. No carbon fiber materials will be allowed in clutch assembly.
 - 5. Mandatory bell housing must remain 360[°] and shall not be altered, except for inspection hole not to exceed 2" in diameter to be drilled in bottom of bell housing.
 - 6. Aluminum bell housing will be allowed with disc clutch and ACT crate motor.
 - 7. Shifter may be any type single or two rod.
- B. Disc clutch assembly that will be the ACT Late Model approved clutch: Quarter Master Part #: 298103ZZ – 7.25 2 disc-V-drive / Tilton Part #: 56-4206 (2Disc Clutch 10 spline LMC w/Neutral Button)

Quarter Master Part #: 298308 / Tilton Part #: 56-4506 (2Disc Clutch 10 spline with Ford Button)

GM flex plate: 14088765 ONLY

23. STARTERS

A. Reverse mount starters allowed **only on Ford engines**. Starters must remain in stock location.

24. TIRES and WHEELS

A. ACT approved 8 inch American Racer tire only. ACT tire rule is in effect for all ACT events.

B. Specified tire mandatory on all four wheels. Tires are available at track. Tires must be on an 8" rim mandatory. Front wheels must maintain same offset left and right 64.5" tread width. Rear wheels must maintain same offset left and right 64.5" tread width. Must be aftermarket racing type wheels made of steel. Wheel spacers may be used and **must be one-piece wheel spacer MANDATORY – on wide 5 hubs.** Maximum ¹/₂" thick spacer per wheel. Lightening of wheels of any kind not allowed – must be stock out of box.

- C. Chemical treating of tires <u>WILL NOT BE</u> allowed. No shaving of any tires allowed in the ACT Late Model division.
- D. Tire clean up with scraper blades allowed. No steel brushing or any form of liquid allowed to clean tires.

- E. Questionable tires, or tires not meeting above criteria as determined by officials, may be confiscated by officials and could result in disqualification, and/or other penalties.
- F. LM Tour events require use of specified tire **ONLY**.
- G. Bleeders are not recommended by American Racer.

25. Safety Requirements

A. Fire retardant driver's suit highly recommended. Fire retardant gloves highly recommended.
 B. All cars must have safety cutoff switch on driver's right side crossbar. Must be within reach of driver and accessible to safety crews from both left and right side.

C. Aluminum racing seat mandatory **or carbon fiber seat allowed with SFI safety rating of 45.1**. Driver's seat must appear as close to stock position as possible and must be securely fastened (bolted, not tack welded), to rollcage and frame members and not to floorboards.

D. Quick release aviation-type minimum 3" safety belts required. Shoulder harness required to be fastened to rollcage, not in gussets. **Cam-lock type allowed. Shoulder harnesses must be NO less than 2" wide "IF" passing over head and neck restraint system.**

E. An approved driver's window screen mandatory. Requires seat belt type latch. Must be attached at top and bottom front by single seat belt locking device and 3/8" steel rod top and bottom, **or** *spring lock type allowed.*

F. Rollbars must be padded in driver's area. Center of steering wheel must be padded.

G. It is mandatory that a 2-1/2 lb. fire extinguisher with gauge be attached to the car interior, on driver's right side crossbar. Must be within reach of the driver and accessible to safety crews from both left and right side. Extinguisher must be mounted in quick release bracket only, no taping. On board fire system highly recommended.

H. Two drive shaft loops to fully enclose drive shafts mandatory, no less than 1" wide and 1/8" thick must be placed around drive shaft front and rear attached to the floor or cross member.

I. The following are suggested to aid in your safety: goggles, fire retardant socks and undergarments, DOT or SNELL approved automobile racing helmets.

26. MISCELLANEOUS

A. Contact ACT office for licensing information as numbers will be issued to license holders only and will be assigned upon receipt of license application by the ACT office. All ACT competitors will carry state or provincial identity, which will be assigned through the ACT licensing process. No metallic numbers. Numbers remain in effect only for season issued. *Numbers on roof shall be readable from front stretch tower position.*

B. All illegal parts must be surrendered at time of inspection to ACT official or will receive at least a two week suspension and/or minimum \$50.00 fine. This includes questionable tires.

C. Race procedures, inspections, and safety regulations will be governed by officials of ACT in the best interest of the sport. Officials of ACT retain the right to revise the above rules as they deem necessary. These rules and procedures will be adhered to EIRI.

D. Radios will be allowed for the Late Model division. One spotter per car is required in designated area for feature event.

The following is MANDATORY

1. A minimum of (2) two way radios are required per car with communication between the driver and a crew member.

2. All teams must have 1 scanner programmed to receive the ACT race control frequency (454.000) and must have a crew member monitoring this channel at all times during every ACT event. This crew member must be in a position to communicate directions to the driver via the two -way radios referred to above #26 D 1.

- E. Spotters required to have car # visible on both right and left headset ear cuff, and back of headset.
- F. No traction control devices will be allowed.
- G. Competitors wishing to participate in purse payouts and/or point fund must run decals as required by ACT.
- H. Owners point fund payments will be paid on 100% participation by owner.
- *I.* Championship titles will be determined by driver's assigned points.

27. ELIGIBILITY

- A. Drivers must purchase Late Model driver license and must present proof of issuance of license. Only licensed members may be allowed in pits at reduced fee.
- B. Rookie Eligibility:

1. Driver must file Rookie Registration information with ACT Office.

- 2. A driver's rookie season is defined as the first season when they qualify for more than three feature events in a single season.
- C. Driver must attend a minimum of 80% of point-counting events to be recognized as Rookie of the Year candidate.
- NOTE: Failure to attend 80% of point-counting events does NOT mean that a driver retains their Rookie Eligibility in subsequent seasons.

28. ACT TESTING POLICY

- ACT race teams will not be allowed to test at a racetrack 7 days prior to a scheduled or re- scheduled sanctioned event taking place.
- Teams will be allowed to test prior to opening of season (exception: 7 day rule at opening venue).
- After first race of season, teams may test up to a maximum of four sessions at any track at any time, except within 7 days of scheduled/re-scheduled event.
- Teams participating (attempting to qualify for event) in a weekly or special event are exempt from testing rule.
- Scheduled practice days associated with ACT-sanctioned event are waived from this policy.
- Amendments and special circumstances that alter this rule require the approval of the ACT Office.
- Violators of the testing policy may receive fines, point and/or other disciplinary or handicap penalties.

IT IS THE RESPONSIBILITY OF THE COMPETITOR TO OBTAIN AND BECOME FAMILIAR WITH THE CURRENT RULES PERTAINING TO THE DIVISION IN WHICH HE/SHE CHOOSES TO PARTICIPATE.

ANY ITEM NOT COVERED IN THE ACT RULES SECTION MUST BE STOCK OR APPROVED IN WRITING BY ACT OFFICE. IF ANY ITEM BEING CONSIDERED BY COMPETITOR IN THIS DIVISION IS NOT ADDRESSED IN THESE RULES, COMPETITOR IS REQUIRED TO CONTACT ACT FOR A JUDGEMENT AS TO ACCEPTABILITY. The rules and/or regulations set forth herein are designed to provide for the orderly conduct of racing events and to establish minimum acceptable requirements for such events. These rules shall govern the condition of all events, and by participating in these events all participants are deemed to have obtained, read, and understood a copy of the current rules, and complied with these rules. NO EXPRESS OR IMPLIED WARRANTY OF SAFETY SHALL RESULT FROM PUBLICATION OF OR COMPLIANCE WITH THESE RULES AND/OR REGULATIONS. They are intended as a guide for the conduct of the sport and are in no way a guarantee against injury or death to a participant, spectator, or official.

All rules are subject to change in the interest of competition. Rules EIRI 111319-1

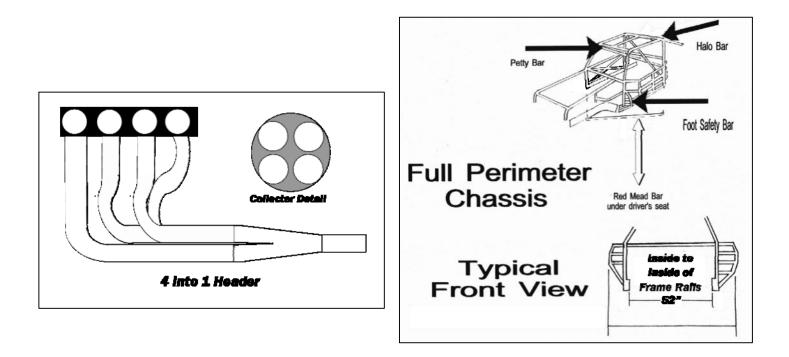
For Information Contact:

Administrative Office	Telephone	: 802-244-6963
	FAX:	802-244-1616
	E-Mail:	tb@acttour.com

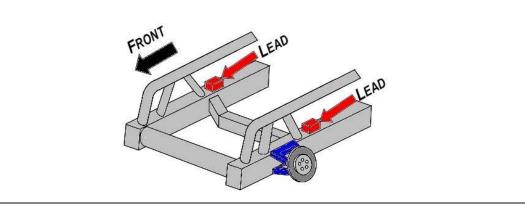


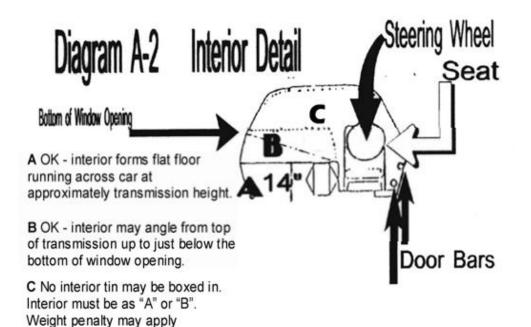
For Technical questions: between the hours of 6pm – 9pm

Dean Gallison – Thunder Road - Telephone: (802)-613-3526 Email: dgallisondoc@aol Pete Knights - ACT Tour – Telephone : (802) – 673-8408 Email: knights7177@gmail.com

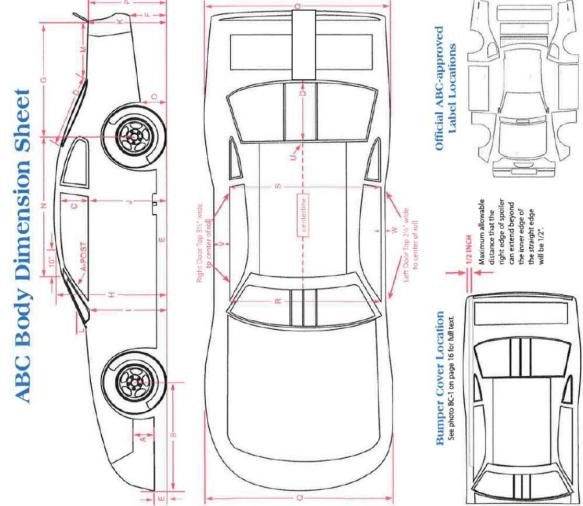


ALL ACT FORD COMPETITORS WILL BE REQUIRED TO BOLT 20 lbs. OF LEAD DIRECTLY BEHIND UPPER CONTROL ARM SECTION OF FRAME RAIL – 10 lb. EACH RIGHT SIDE AND LEFT SIDE – SO AS TO BE CLEARLY VISIBLE, PER DIAGRAM BELOW. LEAD MUST BE PAINTED WHITE AND READILY AVAILABLE TO BE MOVED FOR WEIGHING PURPOSES. THIS LEAD MAY NOT BE MOVED FROM THE ASSIGNED LOCATION AS FAR FORWARD TOWARD FRONT OF FRAME RAIL AS POSSIBLE.





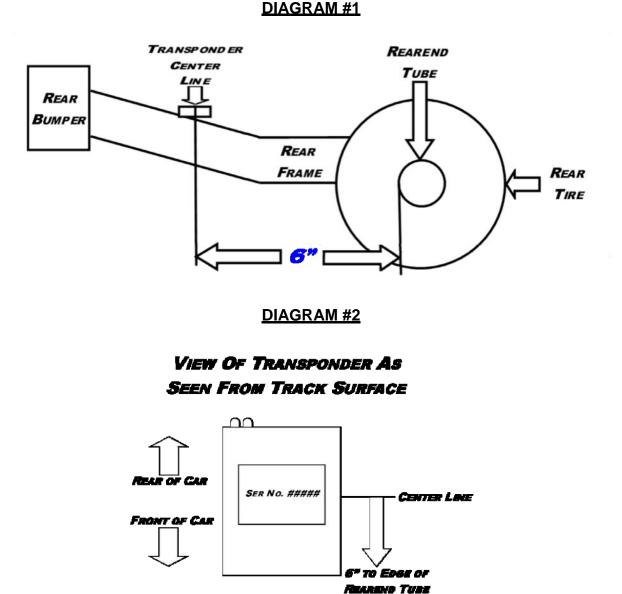
FRONT OVERHANG (N on centerline SIDE WINDOW VENI REAR WINDOW VENI REAR WINDOW LENG Five Star bodies AR bodies AR bodies AR bodies AR bodies MIMPER COVER HEIG from ground WINSFEAR OVERHANG (M/ from base of spoiler at rear POOF HEIGHT (MIN): 10° back from windsh FENDER HEIGHT (MIN): 10° back from windsh from base of spoiler at rear DOOR HEIGHT (MIN): at rear DOOR HEIGHT (MIN): at rear WINDSHIELD ANGLE at bumper cover/deck wind at center/at noof wind at rear from base of at center/at noof wind at rear bumper cover/deck at bumper co	FRONT OVERHANG (MAX): on centerline at B-post ERE WINDOW OFENING (MIN): at B-post Five Star bodies AR bolies Fire AR bergen Fire BUMPER COVER HEIGHT (MAX): from base of spoiler at centerline to adde trean from base of spoiler at centerline to adde centerline REAR OVERHANG (MAX): from base of spoiler at centerline to at rear OOG HEIGHT (MIN): at rear DOOR HEIGHT: at rear OOOR HEIGHT: at rear DOOR HEIGHT: at rear At rear At rear At rear rear At rear rear At rear rear rear rear rear rear rear rea	46" 115" 311½" 15" 47" 47" 32½" 33"* 26/30° 26/30%
SIDE WINDON at B-post Five Star bodies AR bodies AR bodies NOSE/SIDE P from ground from ground from ground from ground from ground from base of from base of from FIGH from base of from FIGH at rear at rear at rear at center/at a at center/from at cent	W OPENING (MIN): OW LENGTH: on centerline** dies PANEL CLEARANCE (MIN): PANG (MAX): 14MG (MAX): 15poiler at centerline to axle centerline and shield, on centerline (GH1: m windshield, on centerline (GH1: m windshield, on centerline aNEL HEIGHT: over/deck lid intersection (+/-%*) D ANGLE: foof windshield post telKGTH (MAX):	15" 31% 31% 31% 47" 32% 33% 26/2 26/2 23% 23%
REAR WINDO Five Star bodi AR bodies AR bodies from ground from ground from ground from ground from back from fenothes of from back from fenothes of for the fenothes arear at rear at rear at center/at n REAR DECK1.	OW LENGTH: on centerline** dies PANEL CLEARANCE (MIN): PANEL CLEARANCE (MIN): VER HEIGHT (MAX): VER HEIGHT (MAX): 1 MUN): HANC (MAX): HANN): HT (MIN): HT (MIN): HT (MIN): MIN): MARL HEIGHT: over/deck lid intersection (+/-¼*) D ANGLE: noof windshield post LENGTH (MAX): NAMAX): NAMAX	311% 311% 47" 32% 33% 33% 26/7 23% 23%
Five Star bodi AR bodies AR bodies from OSEVSIDE PJ from Stound from ground from ground from base of from base of transfrom the difference of at center/from at center/from at center/from AR bodies AR bodies	dies PANEL CLEARANCE (MIN): PANEL CLEARANCE (MIN): VER HEIGHT (MAX): VER HEIGHT (MAX): ANG (MAX): ANN: T (MIN): HT (MIN): HT (MIN): HT (MIN): HT (MIN): ANEL HEIGHT: over/deck lid intersection (+/-¼*) D ANGLE: roof windshield post LENGTH (MAX): root windshield post	311% 311% 47" 47" 32% 33" 26/7 26/7 23%
NOSE/SIDE P, from ground from ground from ground REAR OVERH from base of from base of from base of from base of from base of from base from pase from pase f	PANEL CLEARANCE (MIN): VER HEIGHT (MAX): VER HEIGHT (MAX): VANG (MAX): f spoiler at centerline to axle centerline TT (MIN): m windshield, on centerline GHT: TT (MIN): MAEL HEIGHT: TT (MIN): MAEL HEIGHT: TO aver/deck lid intersection (+/-¼*) D ANGLE: TO over/deck lid intersection (+/-¼*) D ANGLE: TENGTH (MAX): TENGTH (4" 15" 47" 32% 33% 26/7 28/7
from ground BUMPER COV from ground REAR OVERH from base of: ROOF HEIGH 10" back from 10" back from 1	VeR HEIGHT (MAX): HANG (MAX): Fapoiler at centerline to axle centerline in windshield, on centerline HT (MIN): HT (MIN): ANEL HEIGHT: over/deck lid intersection (+/-% [*]) D ANGLE: food windshield post telNGTH (MAX): on f windshield post	47 15" 47" 32% 33" 26/2 26/2 23% 23%
Powerkow from ground REAR OVERH from base of from base of ROOF HEIGH FENDER HEIG at rear DOOR HEIGH AT PAC DOOR HEIGH at rear COUARTER PA QUARTER PA QUARTER PA QUARTER PA at rear at rear at center/at n at center/for at center/for at center/for at center/for AT bodies AR bodies	 PANG (MAX): PANG (MAX): FANG (MAX): FANG (MAX): FANG (MAX): TI (MIN): TI (MIN): TI (MIN): HT (MIN): HT (MIN): HT (MIN): MARL HEIGHT: over/deck lid intersection (+/-¼") D ANGLE: noof windshield post LENGTH (MAX): ANSU Constant of content of the section (+/-¼") 	15" 47" 32% 33" 33" 26/7 26/7 23%
REAR OVERH from base of: ROOF HEIGH 10"back from FENDER HEIG at rear DOOR HEIGH at rear QUARTER PA at burnter CA WINDSHIELC at center/fat n at center/fat n REAR DECK1.	HANG (MAX): f spoiler at centerline to axle centerline m windshield, on centerline GHT; HT (MIN): ANEL HEIGHT: over/deck lid intersection (+/-% [*]) D ANGLE: foof windshield post telNGTH (MAX):	47" 47" 32% 33" 34% 26/3 26/3 23%
trom base of: ROOF HEIGH FENDER HEIGH at rear DOOR HEIGH at rear at rear at rear AT WINDSHIELE at center/at n REAR DECK1. at center/fou	s spouler at centerline to axle centerline HT (MIN): GHT: GHT: HT (MIN): ANEL HEIGHT: over/deck lid intersection (+/-¼*) D ANGLE: noof windshield post LENGTH (MAX):	4/"" 47"" 32% 33" 34% 26/3 26/3 23% 23%
10° back from FENDER HEIG at rear QUARTER PA QUARTER PA QUARTER PA at bumper cc WINDSHIELC at center/froi AR bodies AR bodies	m windshield, on centerline (GHT: HT (MIN): ANEL HEIGHT: over/deck lid intersection (+/-¼*) D ANGLE roof windshield post LENGTH (MAX):	47" 32% 33" 34% 26/3 26/3 23%
FENDER HEIG at rear DOOR HEIGH at rear QUARTER PA at bumper co WINDSHIELC at center/fou AR bodies AR bodies	(GHT: HT (MIN): ANEL HEIGHT: over/deck lid intersection (+/-¼*) D ANGLE roof windshield post LENGTH (MAX):	32% 33** 26/3 23% 23%
at rear DOOR HEIGH at rear QUARTER PA QUARTER PA at bumper co WINDSHIELD WINDSHIELD WINDSHIELD at center/fot u at center/fot u at center/fot u AR bodies	HT (MIN): ANEL HEIGHT: over/deck lid intersection (+/-¼*) D ANGLE roof windshield post LENGTH (MAX):	32% 34% 26/3 23% 23%
DOUR HEIGH at rear QUARTER PA at bumper co WINDSHIELD at center/at n REAR DECK L at center, fou Five Star bod AR bodies	H1 (MIN): ANEL HEIGHT: over/deck lid intersection (+/-¼*) D ANGLE roof windshield post LENGTH (MAX):	33" 34% 26/3 23%
QUARTER PA at bumper co WINDSHIELD at center/at n REAR DECK I at center, frou Five Star bod AR bodies	ANEL HEIGHT: over/deck lid intersection (+/-¼*) D ANGLE roof windshield post LENGTH (MAX):	34% 26/3 23% 23%
at bumper co WINDSHIELD at center/at n REAR DECK L at center, froi Five Star bod AR bodies	over/deck lid intersection (+/-¼*) D ANGLE Lendrinteld post LENGTH (MAX):	34% 26/3 23% 23%
WINDSHIELD at center/at n REAR DECK L at center, frou Five Star bod AR bodies	D ANGLE roof windshield post LENGTH (MAX):	26/3 WES VES
REAR DECK L at center, fror Five Star bod AR bodies	LENGTH (MAX):	23% 23%
at center, fror Five Star bod AR bodies	an have of conilar to rear windowth	23% 23%
AR bodies	at center, irotti base oi spoller to reat witigow Filo Crar hodiae	23%
FRONT OF ROC	FRONT OF ROOF TO CENTER	"ATA"
OLARTER PA	OF NEW MALE	
at back of wh	at back of wheel well opening	13"
BUMPER COV	BUMPER COVER HEIGHT:	
at base of spi	at base of spoiler, on centerline	347/8"*
BODY WIDTH (MAX): at wheel wells	H (MAX): Ils	"%PT
DOOR TO DO	DOOR TO DOOR WIDTH (measured through car):	
at A-posts an	at A-posts and inside edges of doors	68"
DOOR TO DC	DOOR TO DOOR WIDTH (measured through car): at R-notts and inside edues of doors.	67"
ROOF HEIGHT, REAR:	HT.REAR:	5
at centerline		45 ¹ / ₂
RIGHT DOOR TOP:	R TOP:	
to center of roll	roll	31/2
LEFT DOOR TOP:	TOP:	0.71C
to center or roll	LOI	272
 If Dimensions H, I, J, K or P at increase by the same amount. 	 if Dimensions H, I, J, K or P are higher than the stated dimensions, all five must increase by the same amount. 	all five must
Must fit centerline	** Must fit centerline template within allowable tolerance.	



ACT uses the <u>Raceceiver</u> transponder system. If you currently use a Raceceiver transponder you will be allowed to use yours in our event. If you do not you will be issued a rental transponder on the day of the event.

Late Model Transponder Mounting Locations

The transponder must be mounted in compliance with the diagrams provided below. It must be mounted on a bracket inside frame rails. The center of the transponder must be **six (6) inches** back from the rear edge of the rear end tube (see diagram #1). Also the bottom most part of the transponder should not be below the bottom most part of frame. Transponder must be mounted in a direct horizontal plane (see diagram #2) to the ground with label side down and lights point towards the front or rear of the car. The clearance from the racetrack to the bottom of the transponder should be as close to a maximum of twelve (12) inches as possible.



NOTE: Permanent Hardwired Transponders are available for purchase and are mounted in the same orientation and position as the rentals. Rental transponders must be returned after each event. To purchase a transponder contact Raceceiver – <u>www.raceceiver.com</u> or 866-301-7223. Any mounting questions should be directed as with any other rules question to Dean Gallison at 802.613.3526 between 6pm and 9pm on weekdays.

Crate Engine Owner			eam #
Driver		Division	
2020 A	CT L ATE MODEL CR	ATE MOTOR REGIS	
M	DRS USING A CRATE ENG UST COMPLETE THE I ial Number – (stamped o	FOLLOWING AGREEM	ENT:
Crate Engine #1	Seal #	Seal #	Seal #
Crate Engine #2	Seal #	Seal #	Seal#
Engine Builder			

By registering and signing this agreement, you will be allowed to compete and receive prize money and points at ACT-sanctioned events. There will be <u>NO</u> prize money or points issued without registering spec engine with the ACT Office prior to competing.

AGREEMENT:

- 1. I agree to the policies regarding the ACT Late Model Crate engine program, as outlined in the ACT rules and regulations, procedural manual, this registration, or any other requirements which might be established.
- 2. I understand that the ACT Crate Engines are not to be tampered with. Any unauthorized breaking of the seals or unauthorized freshening or altering in any way is a violation of the ACT rules.
- 3. I understand that by registering my crate engine(s) and using it/them to compete in any ACT-sanctioned event, I, or my assigned driver(s), are subject to any and all penalties which might be imposed from time to time by the ACT organization.
- 4. I agree to abide by the ACT policy that a crate motor may be confiscated for inspection at any time. If the integrity of the said motor is not fully in compliance with the ACT rules and regulations, I further understand that I am subject to penalties which may be imposed by ACT, and my privilege to compete may be forfeited
- 5. Failure to comply with the demand of the ACT Official in Charge to confiscate crate motor for inspection purposes will result in suspension of all privileges for competitor(s) of sealed motor(s) to compete at any ACT events for up to one year. Other penalties may be issued. Team will be responsible to place motor in truck or trailer of ACT choice for transport to builder inspection facility. Cost of inspection and delivery will be borne by ACT if found legal, and all costs will be the responsibility of competitor if found illegal.

I understand and agree to the terms and conditions as outlined above.

Crate Engine Owner	Crate Engine Driver
Witness	Witness
Date	Date



<u>PLEASE PRINT YOUR INFORMATION CLEARLY.</u> The information you provide is distributed to the media and used by ACT, Thunder Road and White Mtn. internally. Info can be updated in the future if details change. Please mail or fax completed form at your earliest convenience.

Please note: Car numbers are issued by the ACT office. If you do not have confirmation of your number, please leave this space blank. Thank you!

EMAIL ADDRESS REQUIRED: _____

DRIVER'S NAME:				DIVI	SION:	
MAILING ADDRESS	:					
CITY:		_ STATE		ZIP CODE		
PHONE (DAYS):			(EVENINGS):			
CELL PHONE:						
HOMETOWN:			STAT	Ē:	_ CAR #:	(*)
CAR YEAR:	MAKE:		MODEL:			
PRIMARY SPONSO	R: (LIST ONE):					
LATE MODEL CAR (OWNER:		CREW C	HIEF:		
TEAM MEMBERS:						
TRACK(S)/SERIES						
I	FAX: 802-244-1	616 Ema	il : tb@acttour.o	com		